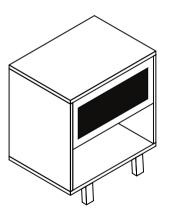


ASSEMBLY INSTRUCTIONS.

ASHTON NIGHTSTAND BLACK
BZ-1067-02



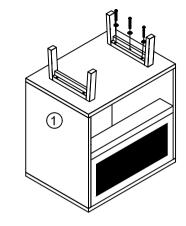
THANK YOU FOR YOUR PURCHASE!

PARTS & HARDWARE.

PART LIST

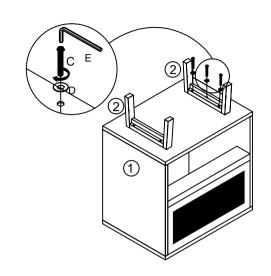
NO.	DESCRIPTION	IMAGE	Qty
Α.	nigh stand		1
В.	LEG		2

STEP 1.



STEP 2.

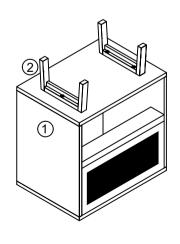
STEP 4.



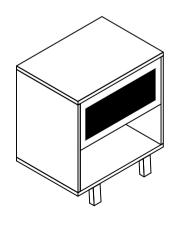
HARDWARE LIST

C.	Allen Bolt 6 x 25 mm	6
D.	Washer 8 x 16 mm	6
E.	Allen Key 4mm	1

SIEPS



STEP 3.



NOTES.

Thank you for purchasing this quality product! Be sure to check all packing material carefully for small part that May have come loose inside the carton during shipping.

CAUTION: The Item is heavy, assembly should be performed by four people.